

ATHENS Exchange Program Survey

November 2015



SURVEY GOALS

To take stock of ATHENS Program sessions, which take place twice a year during March and November, aiming to achieve continuous quality improvement of the Instituto Superior Técnico exchange programs.

Commissioned by the Student Support Unit (NAPE), in charge of the organization and coordination of the cultural program and students social integration, in cooperation with the International Area (AI), the survey brings together issues that intend to measure students motivation and preparation, cultural activities and programme satisfaction, and acquired knowledgement by the participants.

To measure participants' satisfaction level and possible improvements in ATHENS Program sessions.



DATA COLLECTION

Survey method Online survey.

Number of participants

Respondents are all participants in the sessions of the ATHENS exchange program - students from European universities, aged between 18 and 25. November 2015: 80 participants in ATHENS exchange programme.

Survey conduction

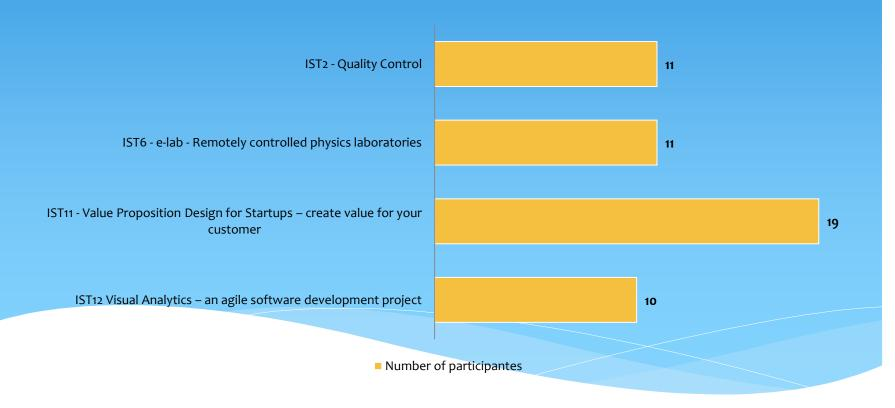
Conducted to each session of the ATHENS exchange program, immediately after the program (23rd November) with a deadline of seven days for the submission of responses.

The response rate was 80% (64 responses).



1. MOTIVATION AND PREPARATION

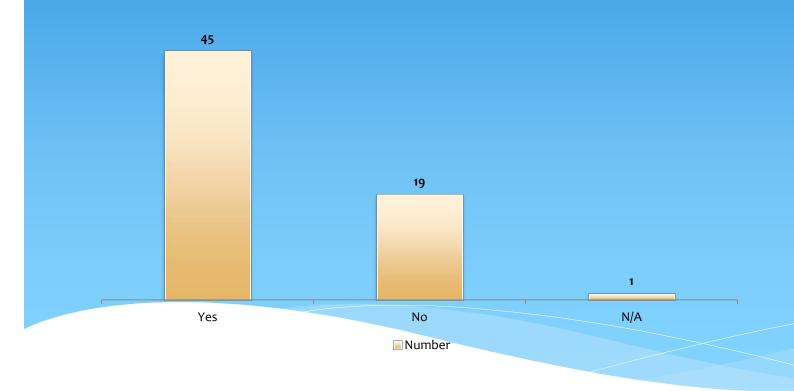
Which course did you take





1. MOTIVATION AND PREPARATION

The course you took is related to your field of study

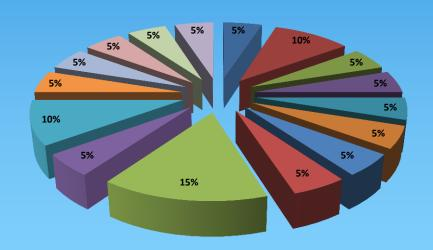






1. MOTIVATION AND PREPARATION

If not, what is your field of study



- Automation engineering
- Chemical Engineering
- Computer science
- Financial Mathematics
- Mathematics
- Transport engineering

- Biomedical engineering
- Chemistry
- Data science
- Industrial engineering
- Mathematics, probabilities, data sciences
- Biomedical information Processing
- Civil Engineering
- Electrical Engineering
- Mathematics
- Mechanics and materials



1. MOTIVATION AND PREPARATION

If not, what is your field of study

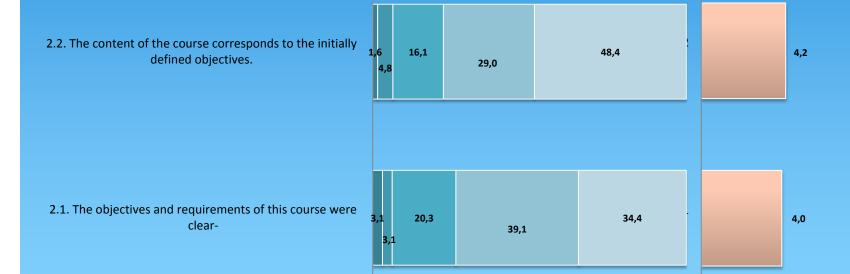
1.1.Which course did you take	automation engineering	biomedical engineering	Biomedical information processing	Chemestry	Chemical Engineering	Civil Engineering	Computer science	data science	Electrical engineering	Financial Mathematics	Industrial engineering	_	Mathematics, probabilities, data sciences	Mechanics and materials	Transport engineering	TOTAL
IST10 - Plasma Science and Technology		1			1									1		3
IST11 - Value Proposition Design for																
Startups – create value for your customer				1		1		1	2			1			1	7
IST12 - Visual Analytics – an agile software development project			1								1	1				3
IST2 - Quality Control	1															1
IST6 - e-lab - Remotely controlled physics																
laboratories							1		1	1	1		1			5
TOTAL																
	1	1	1	1	1	1	1	1	3	1	2	2	1	1	1	19



2. COURSE ORGANISATION

Scale from 1 to 5 (1= Strongly disagree, 5 = Strongly agree)

■ 1% ■ 2% ■ 3% ■ 4% ■ 5%



Média



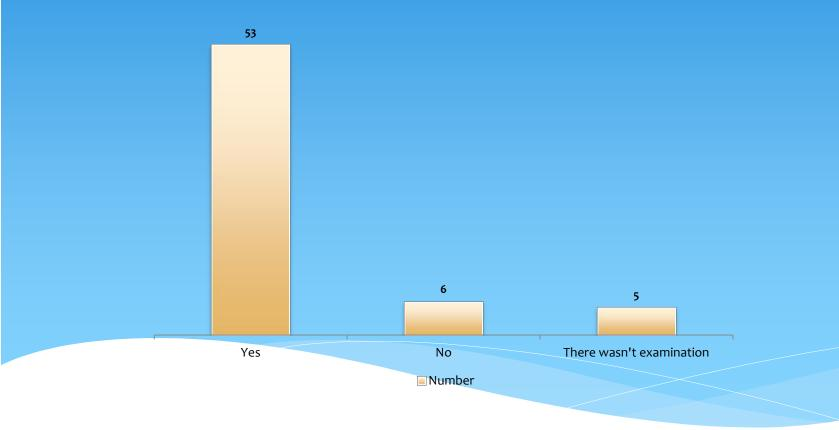
2. COURSE ORGANISATION

2.1. The objectives and requirements of this course were clear	1%	2%	3%	4%	5%
IST10 - Plasma Science and Technology		7,7	7,7	69,2	15,4
IST11 - Value Proposition Design for Startups – create value for your customer	5,3	5,3		15,8	73,7
IST12 - Visual Analytics – an agile software development project			30,0	60,0	10,0
IST2 - Quality Control		9,1	45,5	27,3	18,2
IST6 - e-lab - Remotely controlled physics laboratories	9,1		27,3	36,4	27,3
TOTAL	3,1	3,1	20,3	39,1	34,4
2.2. The content of the course corresponds to the initially defined objectives.	1%	2%	3%	4%	5%
IST10 - Plasma Science and Technology		8,3	8,3	41,7	41,7
IST11 - Value Proposition Design for Startups – create value for your customer		5,6		5,6	88,9
IST12 - Visual Analytics – an agile software development project			20,0	40,0	40,0
IST2 - Quality Control		9,1	36,4	36,4	18,2
IST6 - e-lab - Remotely controlled physics laboratories	9,1		27,3	36,4	27,3
TOTAL	1,6	4,8	16,1	29,0	48,4



2. COURSE ORGANISATION

Were you satisfied with the type of examination?





3. PROFESSOR RESPONSIBILITY AND SKILLS





3. PROFESSOR RESPONSIBILITY AND SKILLS

3.1 The professor was effective as a lecturer and/or class leader.	1%	2%	3%	4%	5%
IST10 - Plasma Science and Technology			25,0	25,0	50,0
IST11 - Value Proposition Design for Startups – create value for your customer	5,6		0,0	0,0	94,4
IST12 - Visual Analytics – an agile software development project			20,0	40,0	40,0
IST2 - Quality Control		18,2	36,4	27,3	18,2
IST6 - e-lab - Remotely controlled physics laboratories		9,1	45,5	18,2	27,3
TOTAL	1,6	4,8	22,6	19,4	51,6
3.2. The Professor's presentations were clear and organized.	1%	2%	3%	4%	5%
IST10 - Plasma Science and Technology			23,1	46,2	30,8
IST11 - Value Proposition Design for Startups – create value for your customer	5,3		0,0	10,5	84,2
IST12 - Visual Analytics – an agile software development project		10,0	20,0	40,0	30,0
IST2 - Quality Control		45,5	18,2	27,3	9,1
IST6 - e-lab - Remotely controlled physics laboratories		36,4	9,1	27,3	27,3
TOTAL	1,6	15,6	12,5	28,1	42,2
3.3. The students had sufficient opportunities to discuss relevant topics in class.	1%	2%	3%	4%	5%
IST10 - Plasma Science and Technology		16,7	16,7	33,3	33,3
IST11 - Value Proposition Design for Startups – create value for your customer	5,3		0,0	5,3	89,5
IST12 - Visual Analytics – an agile software development project		0,0	20,0	20,0	60,0
IST2 - Quality Control	9,1	9,1	27,3	36,4	18,2
IST6 - e-lab - Remotely controlled physics laboratories	9,1	9,1	0,0	36,4	45,5
TOTAL	4,8	6,3	11,1	23,8	54,0

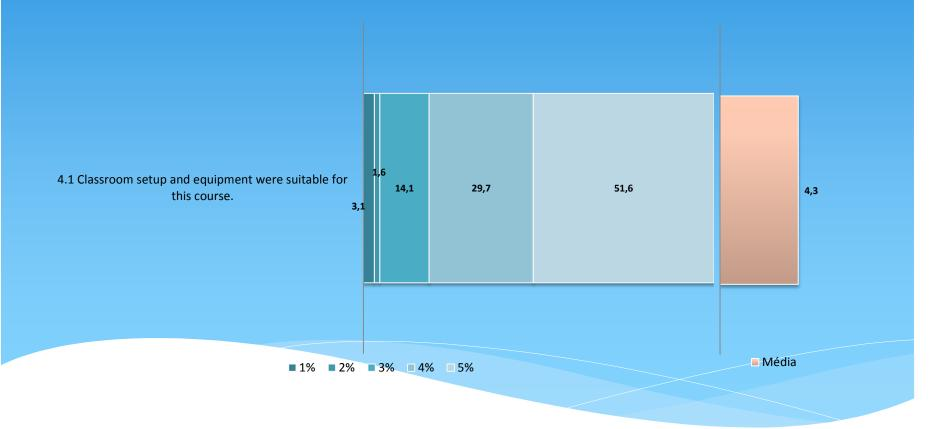


3. PROFESSOR RESPONSIBILITY AND SKILLS

3.4. The professor was available and helpful to students.	1%	2%	3%	4%	5%
IST10 - Plasma Science and Technology		0,0	15,4	23,1	61,5
IST11 - Value Proposition Design for Startups – create value for your customer	5,3		0,0	0,0	94,7
IST12 - Visual Analytics – an agile software development project		20,0	0,0	50,0	30,0
IST2 - Quality Control	0,0	0,0	0,0	18,2	81,8
IST6 - e-lab - Remotely controlled physics laboratories	9,1	9,1	0,0	9,1	72,7
TOTAL	3,1	4,7	3,1	17,2	71,9
3.5. The professor was concerned in student learning and development.	1%	2%	3%	4%	5%
IST10 - Plasma Science and Technology		7,7	7,7	61,5	23,1
IST11 - Value Proposition Design for Startups – create value for your customer		5,3		5,3	89,5
IST12 - Visual Analytics – an agile software development project		10,0	10,0	40,0	40,0
IST2 - Quality Control	10,0	0,0	10,0	20,0	60,0
IST6 - e-lab - Remotely controlled physics laboratories	18,2	18,2	9,1	18,2	36,4
TOTAL	4,8	7,9	6,3	27,0	54,0



4. GENERAL CONDITIONS






4. GENERAL CONDITIONS

	-0/	- 0/	- 0/	- 0/	-0/
4.1. Classroom setup and equipment were suitable for this course.	1%	2%	3%	4%	5%
IST10 - Plasma Science and Technology			7,7	38,5	53,8
IST11 - Value Proposition Design for Startups – create value for your customer	5,3	5,3		26,3	63,2
IST12 - Visual Analytics – an agile software development project				40,0	60,0
IST2 - Quality Control	9,1	9,1	36,4	18,2	27,3
IST6 - e-lab - Remotely controlled physics laboratories T			27,3	27,3	45,5
TOTAL	3,1	1,6	14,1	29,7	51,6



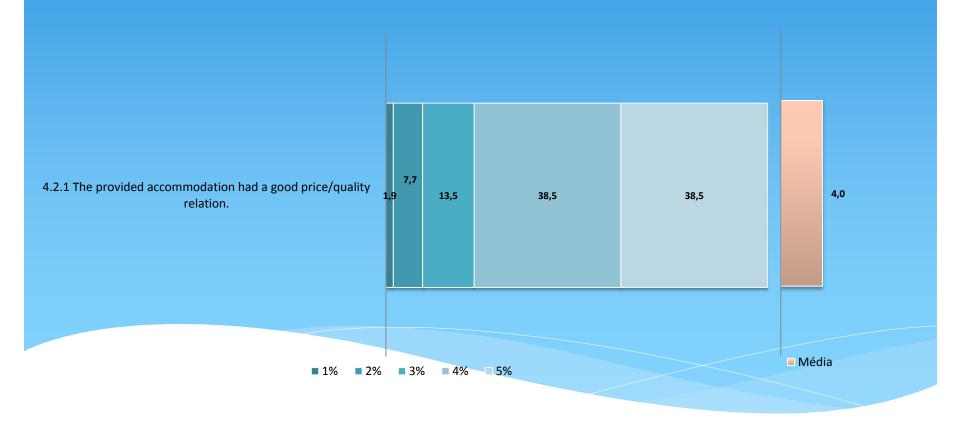
4. GENERAL CONDITIONS

Did you stay at the Accommodation suggested by ATHENS programme?



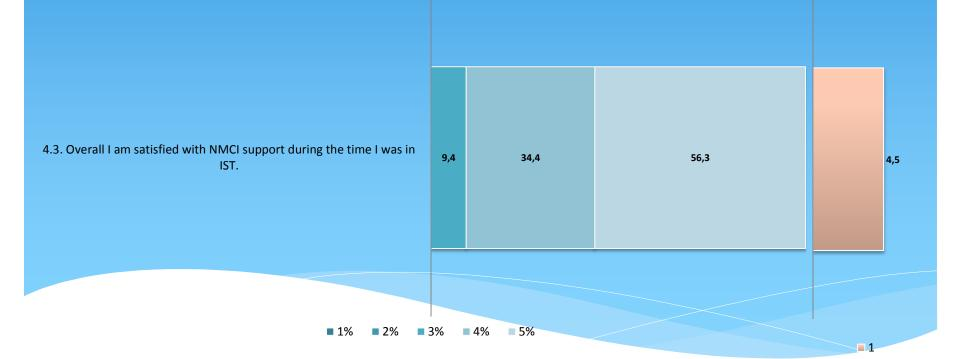


4. GENERAL CONDITIONS





4. GENERAL CONDITIONS





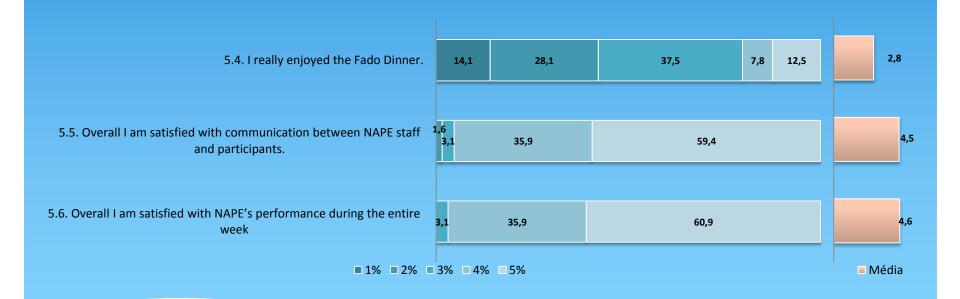
5. CULTURAL ACTIVITIES

Overall I am satisfied with the Cultural Weekend.



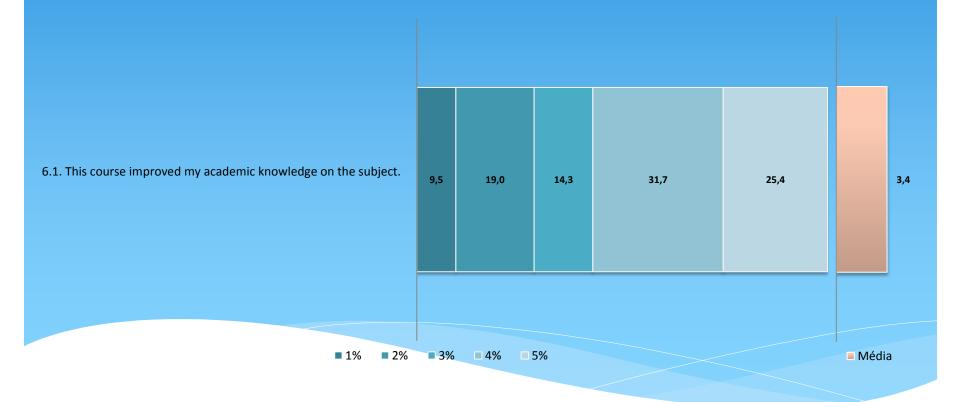


5. CULTURAL ACTIVITIES





6. GENERAL IMPRESSION





6. GENERAL IMPRESSION

6.1. This course improved my academic knowledge on the subject.	1%	2%	3%	4%	5%
IST10 - Plasma Science and Technology		16,7		66,7	16,7
IST11 - Value Proposition Design for Startups – create value for your customer	10,5	10,5		26,3	52,6
IST12 - Visual Analytics – an agile software development project	10,0		40,0	20,0	30,0
IST2 - Quality Control		45,5	18,2	36,4	
IST6 - e-lab - Remotely controlled physics laboratories	27,3		27,3	9,1	9,1
TOTAL	9,5			31,7	25,4



6. GENERAL IMPRESSION

Overall I am satisfied with this





6. GENERAL IMPRESSION

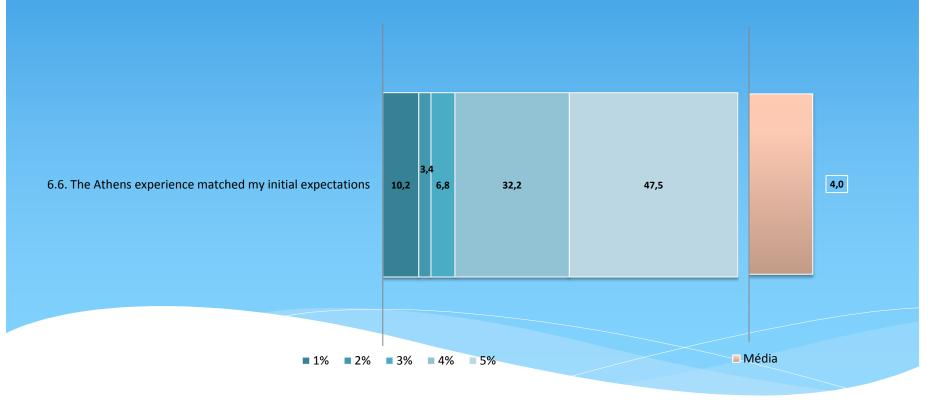
Overall I am satisfied with this

6.2. Athens course	1%	2%	3%	4%	5%
IST10 - Plasma Science and Technology		8,3	33,3	25,0	33,3
IST11 - Value Proposition Design for Startups – create value for your customer				10,5	89,5
IST12 - Visual Analytics – an agile software development project				40,0	40,0
IST2 - Quality Control			36,4	54,5	9,1
IST6 - e-lab - Remotely controlled physics laboratories		27,3	18,2	27,3	27,3
TOTAL		6,3	19,0	28,6	46,0
6.2. IST overall performance	1%	2%	3%	4%	5%
IST10 - Plasma Science and Technology			16,7	25,0	58,3
IST11 - Value Proposition Design for Startups – create value for your customer			5,3	26,3	68,4
IST12 - Visual Analytics – an agile software development project				40,0	60,0
IST2 - Quality Control			18,2	54,5	27,3
IST6 - e-lab - Remotely controlled physics laboratories		9,1		54,5	36,4
TOTAL		1,6	7,9	38,1	52,4



6. GENERAL IMPRESSION

The Athens experience matched my initial expectations.





6. GENERAL IMPRESSION


The Athens experience matched my initial expectations. Scale from 1 to 5 (1= Strongly Disagree, 5=Strongly Agree)

6.6. The Athens experience matched my initial expectations	1%	2%	3%	4%	5%
IST10 - Plasma Science and Technology	9,1	18,2		36,4	36,4
IST11 - Value Proposition Design for Startups – create value for your customer	15,8		10,5	26,3	47,4
IST12 - Visual Analytics – an agile software development project			10,0	50,0	40,0
IST2 - Quality Control			11,1	44,4	44,4
IST6 - e-lab - Remotely controlled physics laboratories	20,0			10,0	70,0
TOTAL	10,2	3,4	6,8	32,2	47,5



6. GENERAL IMPRESSION

Would you recommend this ATHENS course to a friend?





CONCLUSIONS

1. MOTIVATION AND PREPARATION

69% of respondents participated in a course related to their study area

2. COURSE ORGANISATION

The respondents consider that the objectives and requirements of this course were clear and the content of the course corresponds to the initially defined objectives (averages respectively of 4,0 e 4,2,)

3. PROFESSOR RESPONSIBILITY AND SKILLS

The evaluation of this dimension was positive (averages between 3,9 and 4,5).

4. GENERAL CONDITIONS

The participants classified positively the general conditions of the Athens programme.



CONCLUSIONS

5. CULTURAL ACTIVITIES

Regarding the cultural activities, the participants were generally satisfied with the Cultural Weekend (average of 4,3), with communication between NAPE staff and participants and with NAPE's performance during the entire week (average of the participants mentioned to have liked that activity.

6.GENERAL IMPRESSION

The participants classified positively the Athens Course and the IST overall performance (averages of respectively 4,1 and 4,4). Nevertheless, the statement "this course improved my academic knowledge on the subject" obtained an average of 3,4.

82% of respondents would recommend this Athens course to a friend.